

Annual Report of Local Debt Information

Fiscal Year Ended August 31, 2019

Pursuant to Local Government Code, Section 140.008

This report was posted on the District's website on February 27, 2020.



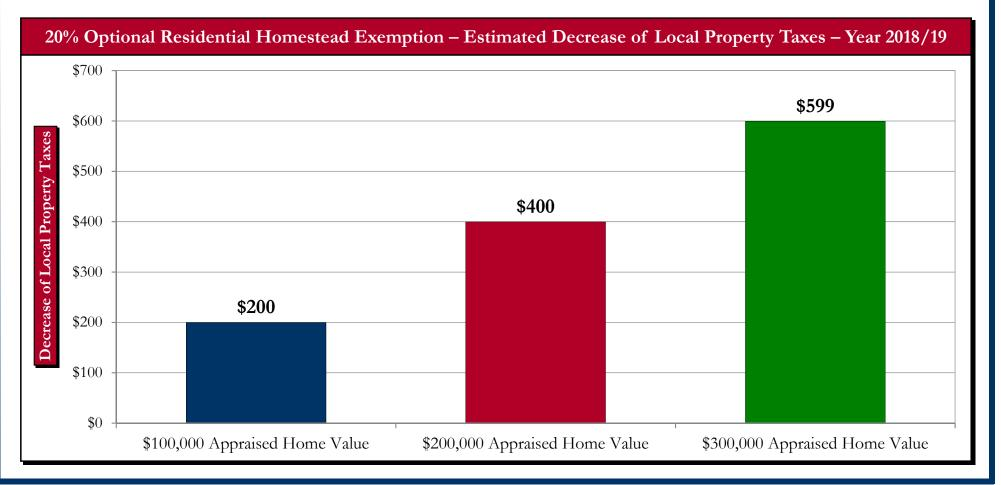
Overview of Certain Financial/Bond Ratings

- Overview: Glen Rose Independent School District (the "District") has been assigned the following independent financial/bond ratings that indicate the relative strength of the District's financial and debt management:
 - School Financial Integrity Rating System of Texas ("FIRST"): Pursuant to Subchapter D, Chapter 39 of the Texas Education Code, the State annually deploys a financial accountability rating system to distinguish the level of a school district's financial performance based upon certain uniform criteria.
 - ✓ Based on data for year 2017/18, the District was assigned a 2018/19 FIRST Rating of "Superior" and the District's score was 98 out of a possible 100 points.
 - Credit Ratings: The District also maintains independent ratings from certain nationally recognized credit rating agencies, such as S&P Global Ratings, that evaluate the District's financial strength and its ability to pay its existing bonds.
 - ✓ **S&P Global Ratings:** Assigns a "AA" credit rating to the District, defined as "Having a very strong capacity to meet its financial commitments. It differs from the highest rating only to a small degree."



Overview of 20% Optional Residential Homestead Exemption Provided By District

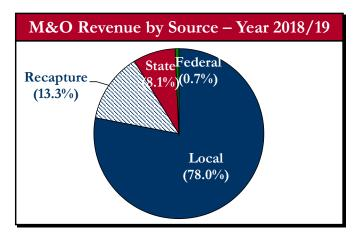
- Local Option, Additional Homestead Exemption: Unlike many Texas school districts, the District has approved an additional residential homestead exemption equal to 20% of the assessed value. In this regard, the residential homestead exemption lowers the taxable value of a taxpayer's home for purposes of levying the District's tax rate.
- \Box The following summarizes the estimated benefit that accrued to residential homeowners in year 2018/19.





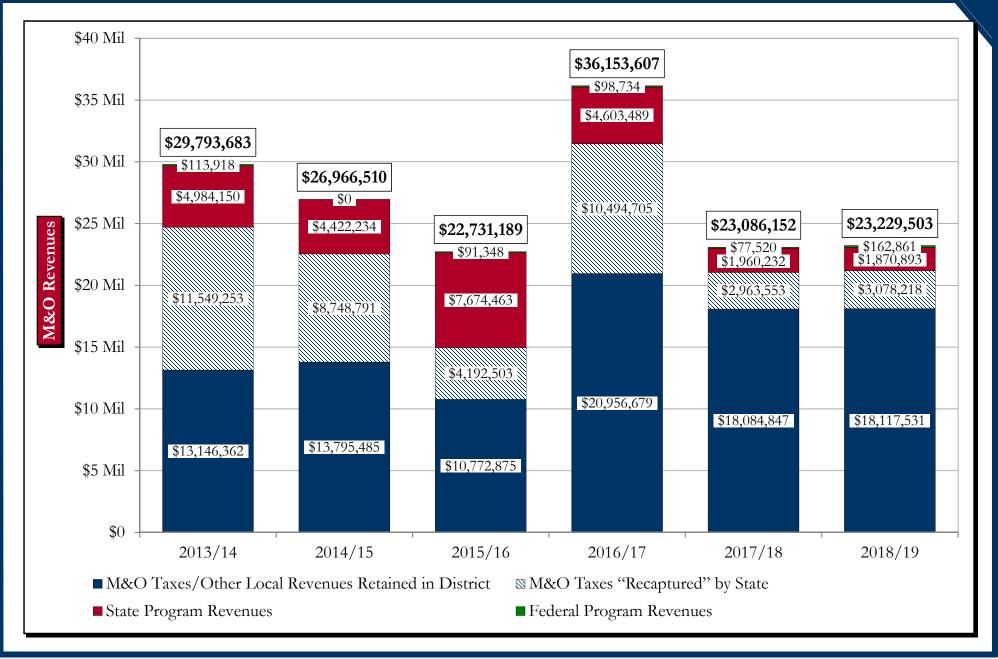
Overview of State Funding System

- State Funding System Where Do the District's Revenues Come From: Glen Rose ISD is legally required to operate pursuant to the requirements of the Texas Education Code. In particular, the Texas Education Code determines the District's ability to generate local tax revenues for maintenance & operation purposes and for the repayment of voter-approved bonds. In this regard, the District annually sets two (2) separate tax rates that are levied upon its certified taxable value that is independently determined by the Somervell Central Appraisal District and Hood County Appraisal District:
 - Maintenance & Operations ("M&O") Tax Rate: To provide funds for the "day to day" operational expenses of the District, including instructional programs, teacher salaries, instructional supplies, security, student transportation, extracurricular activities, utilities, facility infrastructure/maintenance, etc.
 - As a Chapter 41 or "Robin Hood" school district, the District's annual funds for maintenance & operation purposes primarily consist of local M&O taxes, as summarized to the right for year 2018/19. In general, the dollar amount of local M&O revenues retained in the District is determined by the District's "Equalized Wealth per Student" (i.e. taxable value / weighted average daily attendance) as set by the State. We note that the local sources include tax collections of \$3,078,218 or 13.3% of total operating funds that are paid to the State as a "recapture" payment.



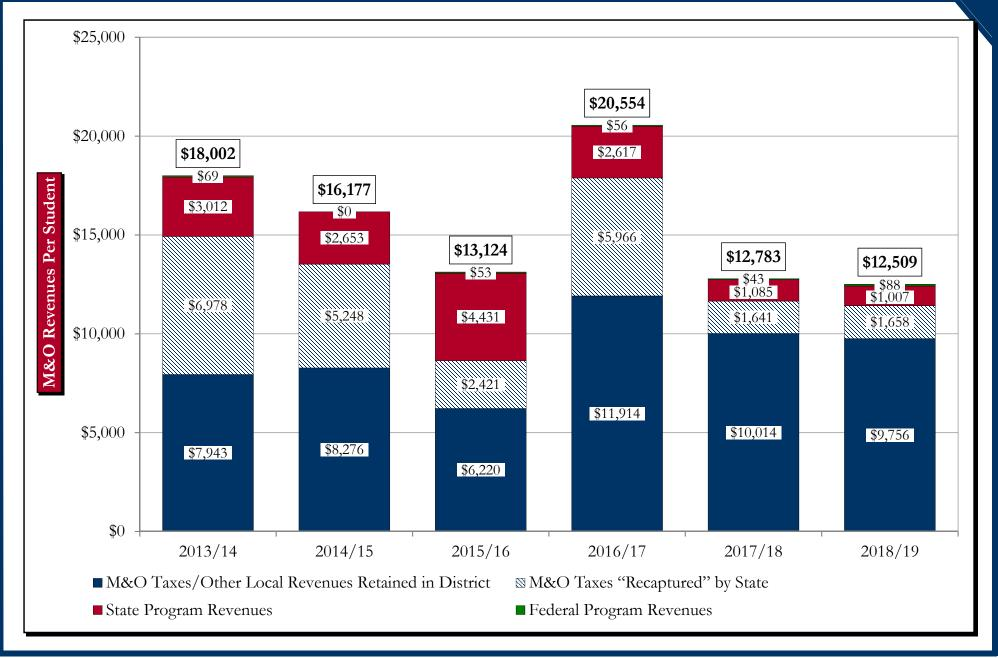


Historical M&O Revenues By Source





Historical M&O Revenues Per Student





Overview of State Funding System

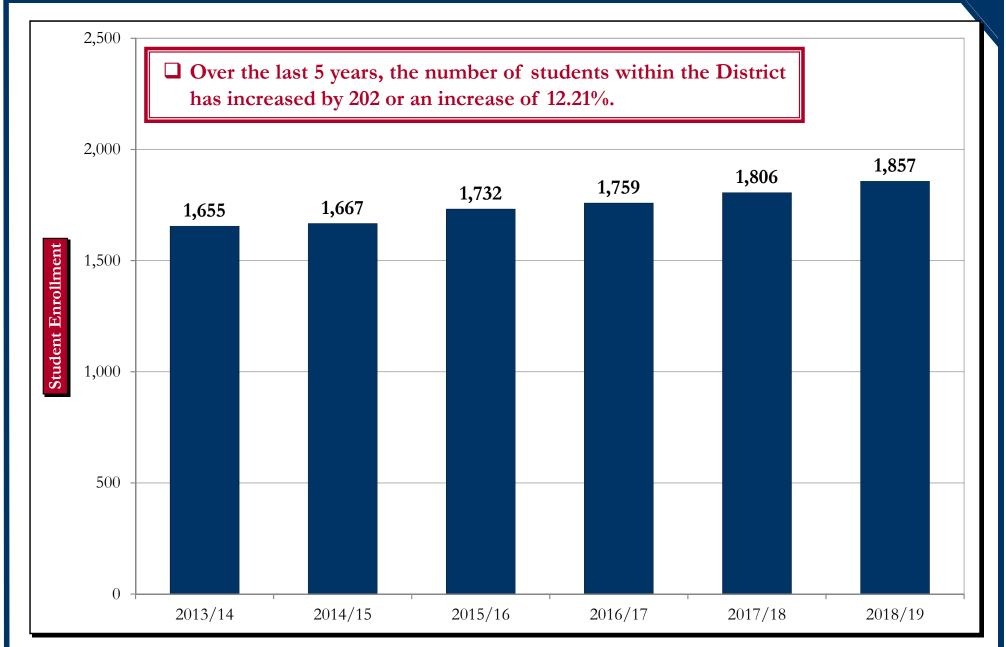
Interest & Sinking Fund ("I&S") Tax Rate: To provide funds to pay the principal and interest on bonds approved by a majority of voters for capital improvements. The District does not receive any facilities funding from the State for the payment of bonds. The following summarizes the District's bond programs approved by voters over the last 15 years:

District's Historical Bond Elections Approved By Voters						
			Dollar Amount Of			
			Bonds Remaining			
Election Date	Purpose	Election Amount	To Be Issued			
May 8, 2010	School Building	\$19,995,000	\$ 0			
Total Dollar Amount	\$0					

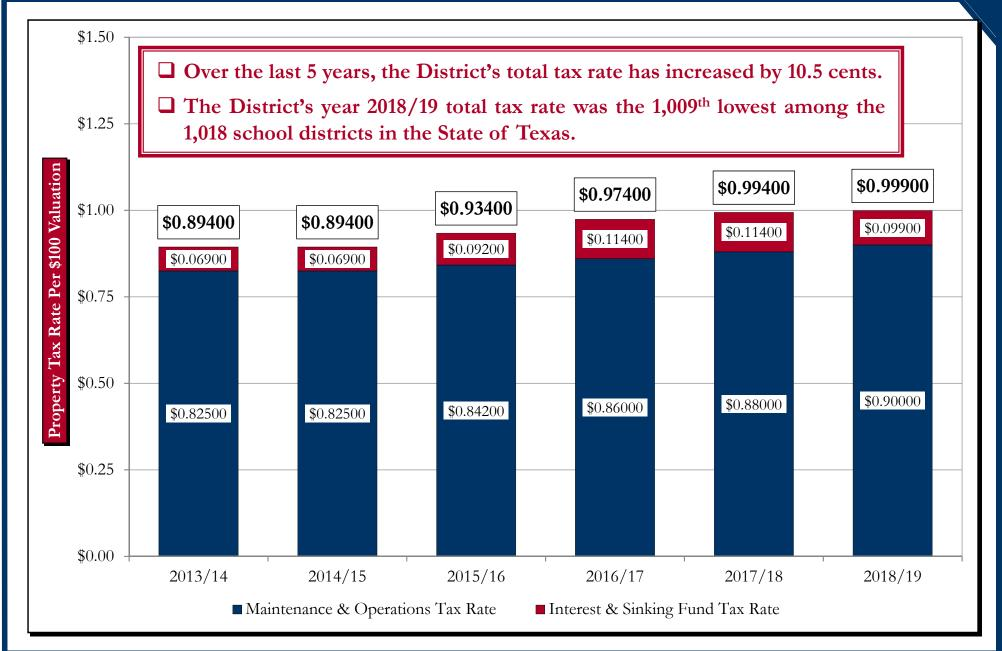
✓ As of fiscal year ended August 31, 2019, the District had \$7,771,062 within its Capital Projects Fund for existing/future projects.



Historical Student Enrollment

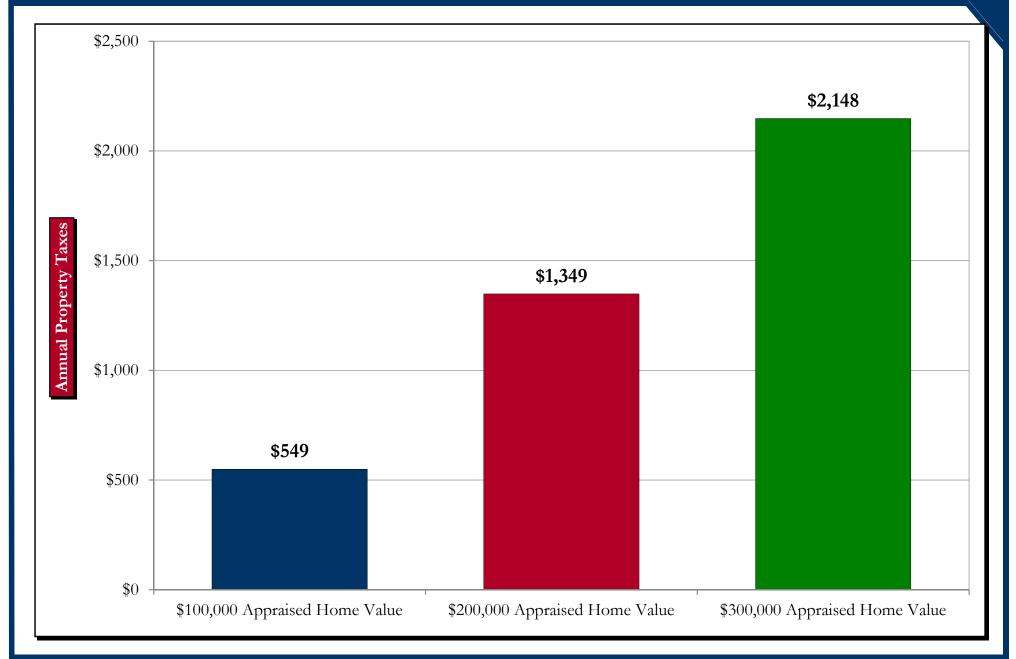






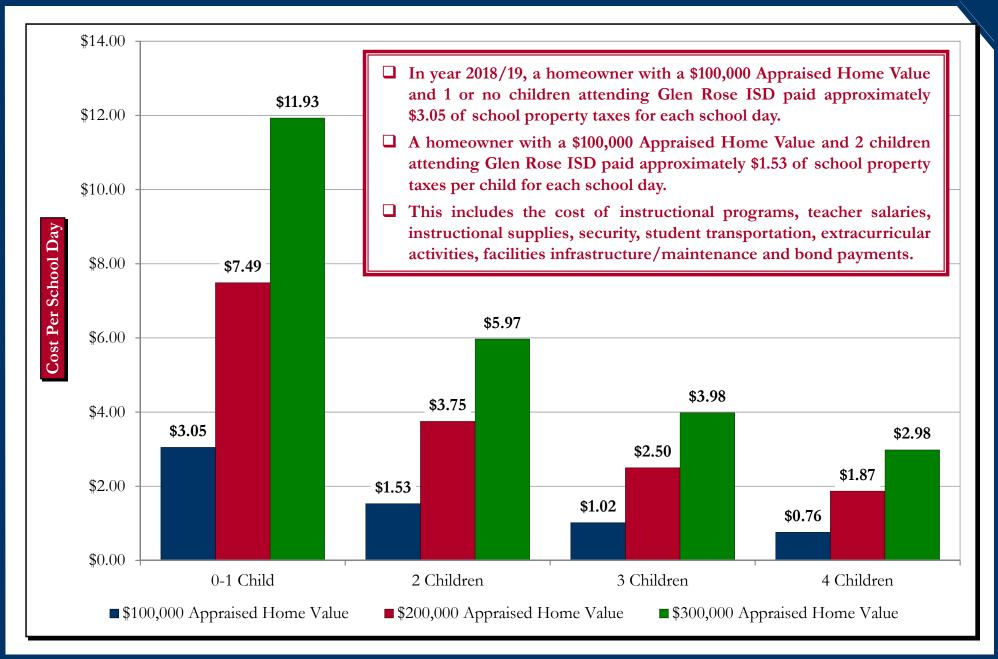


Total Property Taxes For Maintenance and Operations and Voter-Approved Bonds – Year 2018/19



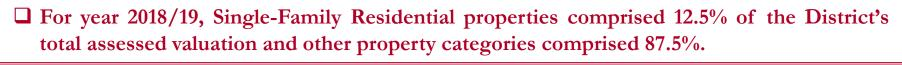


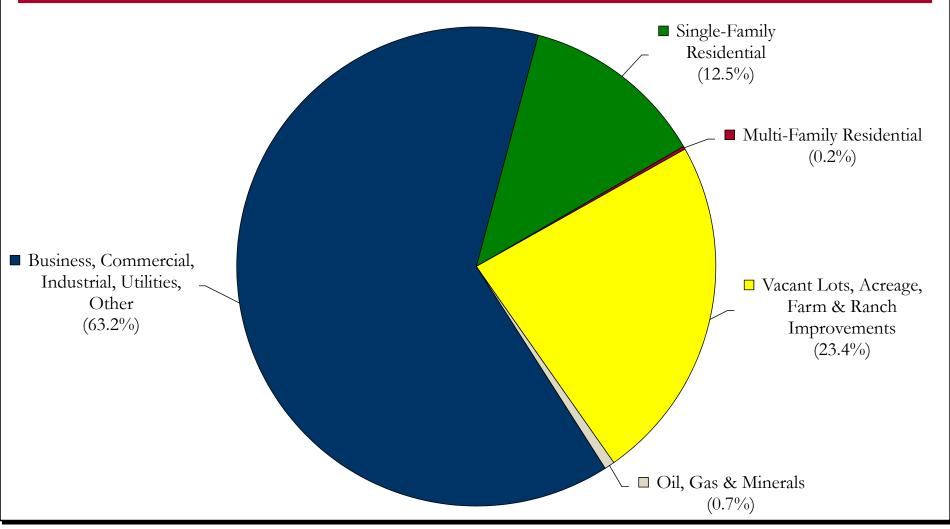
Summary of Property Tax Cost Per School Day – For Various Appraised Home Values – Year 2018/19





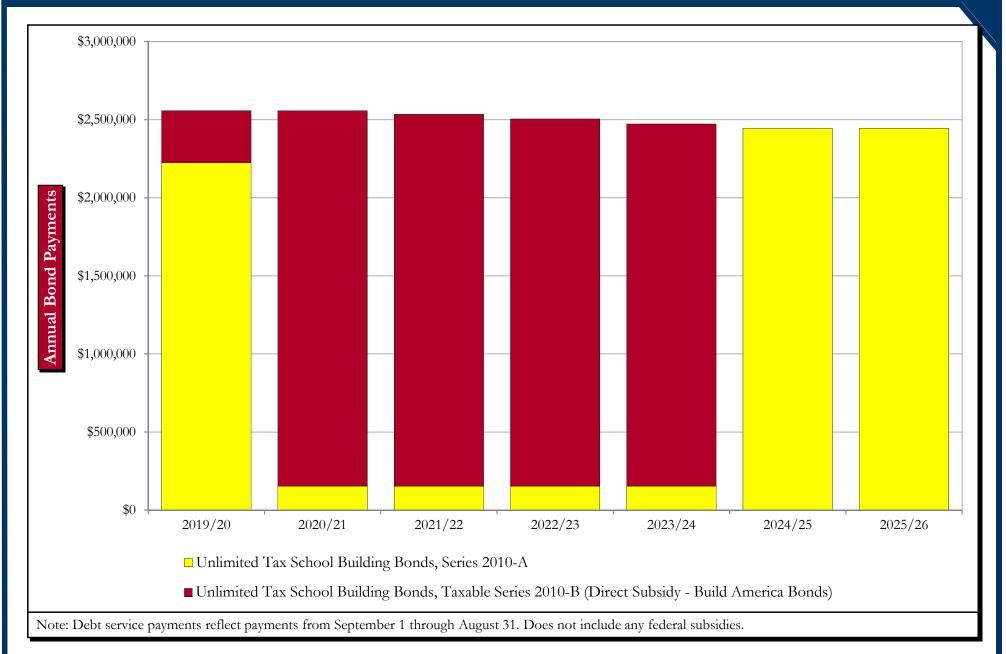
Composition of Total Assessed Valuation – Year 2018/19





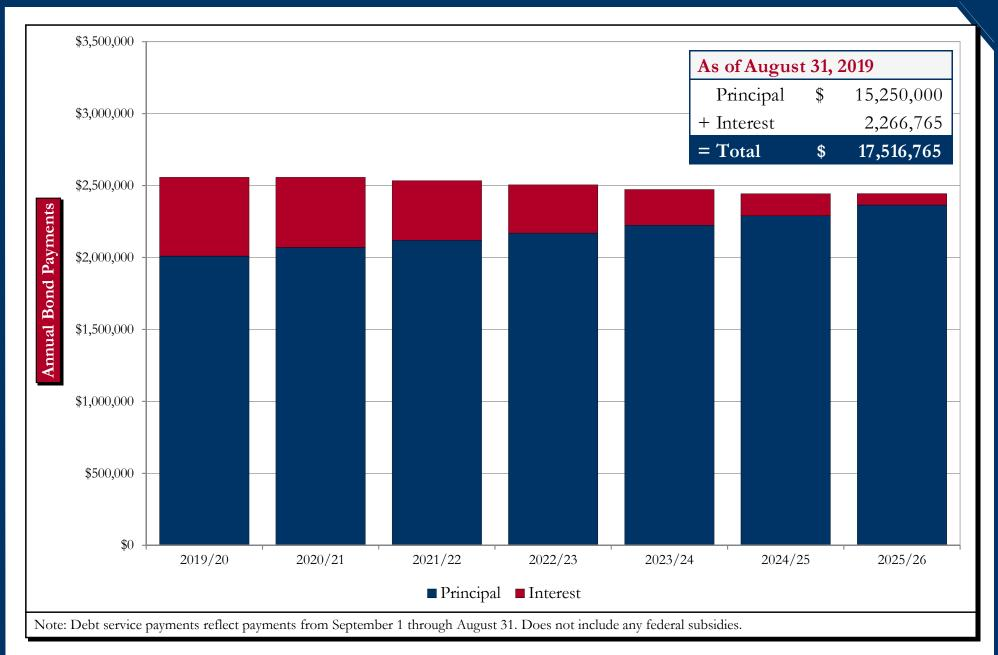


Unlimited Tax Debt Service By Series – Existing Bonds Approved By Voters





Unlimited Tax Debt Service By Principal and Interest – Existing Bonds Approved By Voters





Savings from District's Recent Bond Refunding and Prepayment Programs to Lower Interest Costs

Glen Rose ISD has implemented 1 bond refunding program and prepaid \$1.955 million of existing bonds to reduce the cost of voter-approved bonds – Which have generated \$915,916 of savings for District taxpayers in recent years.

Summary of Interest Cost Savings – Bond Refunding Programs / Prepayment of Bonds								
	Par Amount							
	Series Refunded /	Refunded /						
Issue / Description	Redeemed	Redeemed		Total Savings				
Unlimited Tax Refunding Bonds, Series 2010	2003, 2006, 2007	\$	11,265,000	\$	579,503			
Total - Bond Refunding Programs at a Lower Interest Rate		\$	11,265,000	\$	579,503			
Prepayment of Series 2003 Bonds - August 2009	2003	\$	700,000	\$	48,300			
Prepayment of Series 2006 Bonds - August 2010	2006		455,000		112,613			
Prepayment of Series 2010-A Bonds - February 2020	2010-A		800,000		175,500			
Total - Prepayment of Bonds Prior to Scheduled Maturity		\$	1,955,000	\$	336,413			
Totals		\$	13,220,000	\$	915,916			

14



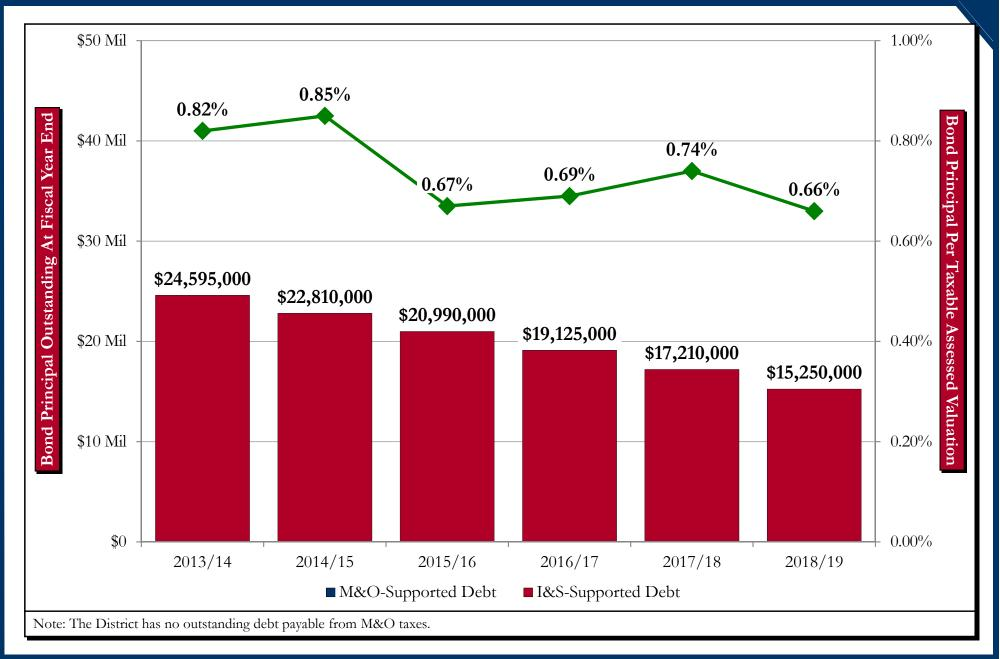
Summary of Unlimited Tax Debt Outstanding By Series – As of Fiscal Year Ended August 31, 2019

The following debt obligations are payable from ad valorem taxes (i.e. I&S taxes) levied annually against all taxable property located within the District, without legal limit as to rate or amount.

			Original		Total	Outstanding	Outstanding	Final	Total		
			Principal	Outstanding	Outstanding	Principal	Debt Service	Maturity	Proceeds	Spent	Unspent
No.	Issue Description	Purpose	Amount	Principal	Debt Service	Per Capita	Per Capita	Date	Received	Proceeds	Proceeds
1	Unlimited Tax School Building Bonds,	Capital Improvements	\$11,410,000.00	\$6,665,000.00	\$7,730,581.32	\$700.62	\$812.63	08/15/2026	\$11,887,707.57	\$11,887,707.57	\$0.00
	Series 2010-A										
2	Unlimited Tax School Building Bonds,	Capital Improvements	\$8,585,000.00	\$8,585,000.00	\$9,786,183.60	\$902.45	\$1,028.72	08/15/2024	\$8,526,162.57	\$8,526,162.57	\$0.00
	Taxable Series 2010-B (Direct Subsidy -										
	Build America Bonds)										



Tax-Supported Debt Obligations At Fiscal Year End and As a Percentage of Taxable Assessed Valuation





■ Main Office Contact Information:

Physical Address: 1102 Stadium Drive Glen Rose, Texas 76043 Mailing Address:
P.O. Box 2129
Glen Rose, Texas 76043

Phone: (254) 898-4000 Fax: (254) 897-3651

☐ For additional information regarding this report, please contact:

Mr. Wayne Rotan Superintendent of Schools

Phone: (254) 898-3905

Email: wrotan@grisd.net